A GUIDE FOR THE CARE & HANDLING OF YOUR WOOL CLIP

IMPROVED QUALITY = INCREASED RETURNS



Breeding & Management

A QUALITY WOOL CLIP STARTS LONG BEFORE SHEARING!

- WOOL GROWTH IS A YEAR-LONG PROCESS.
- SHEEP NUTRITION, HEALTH, HOUSING, FEEDER DESIGN OR PASTURE MANAGEMENT CAN AFFECT WOOL QUALITY.
- Breeding can greatly influence wool quality, all wool has value. Taking care with it, will bring better returns!

CONTAMINANTS DEVALUE THE FLEECE!



IN WOOL PROCESSING, CONTAMINANTS CAN:

- Be costly to remove
- DAMAGE MACHINERY
- INTERFERE WITH DYING
- Make defective yarns & Fabrics
- *** BUYERS PAY MORE FOR CLEAN WOOL***

BEFORE SHEARING

FAST THE SHEEP OVERNIGHT (8-12 HOURS)

- No feed (or water, depending on the temperature)
- To reduce discomfort & defecation on the shearing floor



KEEP SHEEP & WOOL DRY!

• WET / DAMP WOOL WILL MILDEW OR ROT IN THE SACKS



HAVE CLEAN HOLDING PENS

 AVOID BEDDING WITH A LOT OF STRAW OR SHAVINGS AS IT TENDS TO STICK TO THE WOOL



SEPARATE SHEEP BY FLEECE COLOUR


• SHEAR COLOURED SHEEP LAST



- HAIR IN WOOL IS AN UNDESIRABLE COMBINATION
- WOOL CONTAINING HAIR HAS VERY LOW MARKET VALUE



SHEARING



- PROVIDE A CLEAN, WELL LIT, DRY SURFACE (PREFERABLY WOOD) TO SHEAR ON
- USE A BROOM OR SCRAPER TO CLEAN THE SHEARING BOARD FREQUENTLY
- SET UP A SLATTED OR MESH TABLE NEARBY FOR SPREADING OUT EACH FLEECE





FLEECE PREPARATION

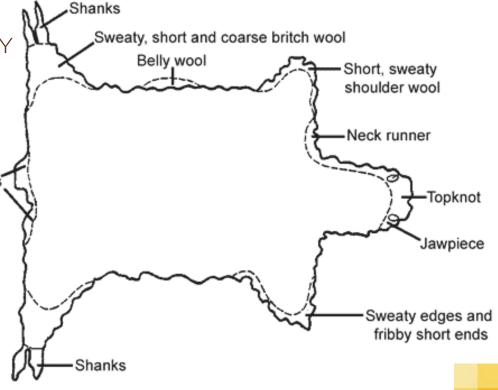


- SPREAD FLEECE ON TABLE WITH CUT SIDE DOWN
- GENTLY SHAKE FLEECE TO REMOVE SOME OF THE DEBRIS & SHORT BITS
- PICK OFF
 EXTRANEOUS
 MATTER AND
 CONTAMINANTS
 AS MUCH AS
 POSSIBLE

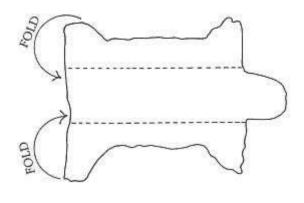
SKIRT THE FLEECE

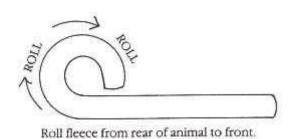
BY REMOVING &
PACKING SEPARATELY
FROM WHITE WOOL:

- Manure tags
- BELLY WOOL
- MATTED & STAINED EDGES
- AREAS HEAVILY
 EMBEDDED WITH CHAFF
 VEGETABLE MATTER
- ALL COLOURED WOOL



PACKING





- FOLD SIDES OF SKIRTED FLEECE TO THE CENTRE
- ROLL FLEECE FROM TAIL TO NECK
- PLACE ROLLED BUNDLE IN SACK
- Do not tie fleeces!
- SKIRTED FLEECES ONLY!
- Use proper wool sacks
- PACK WHITE WOOL SEPARATELY FROM ALL COLOURED WOOL OR HAIR BREEDS
- Pack sacks firmly with wool press or tramp down with clean footwear
- KEEP OFFSORTS SUCH AS MANURE TAGS, BELLY & COLOURED WOOL IN SEPARATE BAG(S) WITH NEWSPAPER DIVIDERS



Wool Sacks Are Not Water Proof!

STORE SACKS OF WOOL INDOORS ON WOODEN PALLETS, PLANKS OR GATES SO THEY ARE OFF THE FLOOR

WOOL WILL DRAW MOISTURE FROM:

- CONCRETE
- EARTHEN FLOORS
- MANURE PACKS

LEADING TO
DISCOLOURATION
AND SPOILAGE

STORING





CERTIFICATE OF MERIT

AN AWARD PRESENTED TO WOOL PRODUCERS
ACROSS CANADA FOR EXCELLENCE IN
PRODUCING A WELL PREPARED AND
PACKAGED WOOL CLIP

WOOL PREPARATION INCENTIVE / REBATE

A BONUS UP TO 8¢ PER POUND PAID ON PROPERLY PREPARED WOOL CLIPS THAT ARE CLEAN, DRY & WELL PACKED

Shareholder - Wool Shipper Loyalty Reward Program

SHAREHOLDERS WHO SHIP THEIR WOOL TO CCWG ARE ELIGIBLE TO RECEIVE A COUPON BASED ON THEIR WOOL VOLUME WHICH CAN BE REDEEMED FOR PRODUCTS OR SERVICES

FOR MORE INFORMATION ABOUT THESE PROGRAMS, AS WELL AS MATTERS
PERTAINING TO WOOL PRODUCTION, HARVESTING OR HANDLING,
PLEASE CONTACT US.



WWW.WOOL.CA CCWGHQ@WOOL.CA 613-257-2714 CANADIAN
CO-OPERATIVE
WOOL GROWERS
LIMITED

BOX 130, 142 FRANKTOWN RD, CARLETON PLACE, ON-K7C 3P3